Super-Luminescent Light Emitting Diode Device


IPSDD1504 (1550nm)

Features

- Wide Optical Bandwidth
- Very Low Spectral Ripple
- High Output Power in SM/or PM Fiber

Applications

- Broadband Light Source for Insertion Loss Test
- Distributed Fiber Optic Sensor (FOS)
- Biomedical Imaging Device
- OCT Diagnostic System
- Un-cooled Sensor System



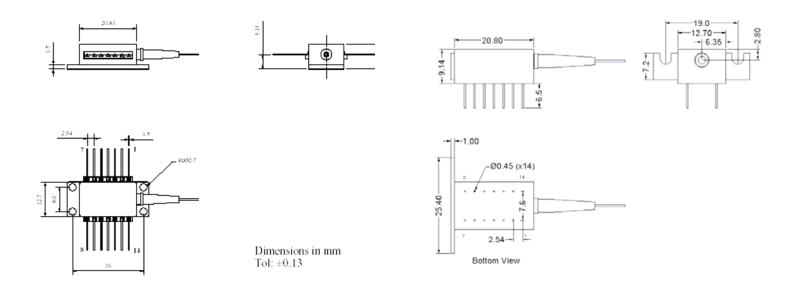
Device Specifications

Parameter	Symbol	Min.	Тур.	Max.	Unit
Central Wavelength	λ_{c}	1535	1550	1575	nm
3dB Bandwidth	$\Delta \lambda_{ m 3dB}$	55	60	-	nm
Output Power in SM Fiber	Po	8	10	-	mW
Spectral Modulation Depth _{p-p}	Δ	-	0.3	0.5	dB
Operating Current	I_{F}	-	300	450	mA
Back Facet Monitor	Available upon request				

Absolute Maximum Ratings

Parameter	Min.	Max.	Unit		
Operating Temperature	-20	70	°C		
Storage Temperature	-40 85		°C		
TEC Drive Current	-	1.5	A		
TEC Drive Voltage	-	3.6	V		
Maximum Current	500 m				
Thermistor Resistance	10kΩ @ 25°C				
SLD Chip Temperature Setting	25°C				
Fiber Type	SMF/PMF/MMF				
Fiber Jacket	250μm tight buffer with 900μm loose tube				
Package	14-pin DIL/14-pin BUT/8-pin BUT				
Lead Solder Temperature	260°C for 10 Seconds				

Package Dimensions



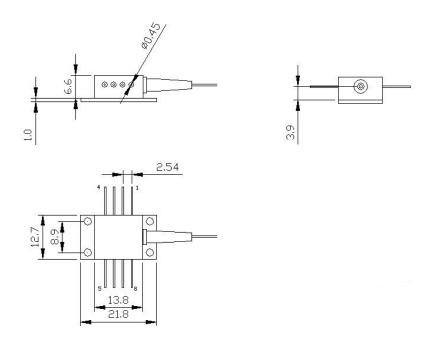
14-Pin BUT Package

14-Pin DIL Package

Pin Definition

14-pin BUT package			14-pin DIL package				
Pin	Function	Pin	Function	Pin	Function	Pin	Function
1	TEC (+)	8	NC	1	TEC (+)	8	NC
2	Thermistor	9	NC	2	NC	9	SLD (-)
3	NC	10	SLD (+)	3	NC	10	Case
4	NC	11	SLD (-)	4	NC	11	Thermistor
5	Thermistor	12	NC	5	SLD (+)	12	Thermistor
6	NC	13	Case	6	NC	13	NC
7	NC	14	TEC (-)	7	NC	14	TEC (-)

• If the SLD is ordered with a Back Facet Monitor, Pin 7 is PD-Cathode and Pin 8 is PD+Anode



8-Pin BUT Package

Pin Definition

8-pin BUT package				
Pin	Function			
1	TEC (+)			
2	NC			
3	NC			
4	SLED (+)			
5	SLED (-)			
6	Thermistor			
7	Thermistor			
8	TEC (-)			

Part Numbering System

	IPSDDXXXX -		
Model: IPSDDXXXX: SLD I	Device		
Package: 1: 14-pin DIL 2: 8-pin Butterfly 3: 14-pin Butterfly			
Fiber Type: 1: SM Fiber 2: PM Fiber	3: MM Fiber		
Jacket Type: 1: 900μm 2: 250μm tight buffer			
Connector Type: 0: No Connector 3: FC/APC 4: FC/UPC	7: SC/APC 8: SC/UPC		

Back Facet Monitor:

Available upon request

Example: IPSDD0805-1224: 850nm SLD in 14-pin DIL with 250µm tight buffered PM Fiber with FC/UPC connectors

Corporate Office

250 North Mines Rd Livermore, CA 94551 Tel: 925.606.8809 Fax: 925.606.8810 www.inphenix.com sales@inphenix.com